SUPPORTING UNDERSERVED STUDENTS BUILDING COLLEGE PATHWAYS

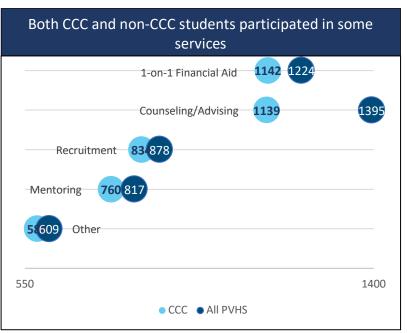
Pájaro Valley High School: EPC College and Career Center (CCC) Services 2018-19

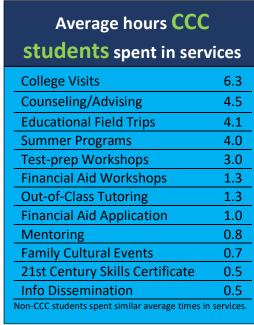
ccc students took part in 9,749 hours of services. PVHS students took part in 10,730 hours of services.

CCC students participation in total hours

- Counseling/Advising (5,111)
- College Visits (1,704)
- Mentoring (636)
- Out-of-Class Tutoring (573)
- Financial Aid Workshops (336)
- Summer Programs (255)
- Educational Field Trips (226)
- Financial Aid Application (212)
- 1-on-1 Financial Aid (171)

With the exception of counseling/advising and college visits, non-CCC students only participated in these activities for a nominal amount of time.





1,153
CCC
students
took part
services.
1,416
PVHS
students
took part
in
services.

DEFINITIONS: College and Career Center (CCC) students are students who have turned in an EAOP application. **PVHS students** are all Pájaro Valley High School students, whether or not they have turned in an application. **Non-CCC students** are all Pájaro Valley High School students who have not turned in an application.





CCC demographics: 95% Latinx, 83% FRPM, 74% LEP PVHS demographics: 92% Latinx, 81% FRPM, 72% LEP

Free and reduced price meal (FRPM) Limited English Proficiency (LEP)

CCC Parent Participation in Services:

523 CCC parents averaged 0.3 hours in counseling/	'advising.

266 CCC parents averaged 0.7 hours in family academic events.

217 CCC parents averaged 0.2 hours in 4-year plan meetings.

194 CCC parents averaged 0.2 hours in 1-on-1 financial aid.

185 CCC parents averaged 0.9 hours in family cultural events.

75 CCC parents averaged 1.0 hour in financial aid workshops.

60 CCC parents averaged 0.7 hours in other workshops.

Few non-CCC parents participated in services.

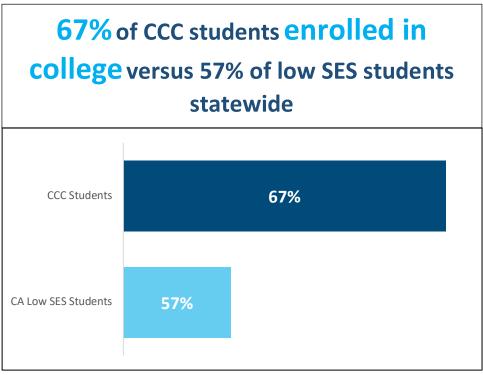
AND CCC STUDENTS OUTPERFORMED THEIR PVHS PEERS AND CALIFORNIA LOW SES STUDENTS

While 56% of CCC students

completed their A-G requirements 52%

of all PVHS seniors did





2019 CCC student enrollment data. 2018 California state enrollment data (last available year).